



Power relay series pursuing reliability and safety









- CN1U
- Currently it is used for such purposes
- Air conditioners, Washing machines, Washers dryers
- Control panel, Power supply equipment, Telecommunications equipment
 Copiers, Measuring instruments, Medical devices
- Various household appliances

DEC is a professional manufacturer of relays

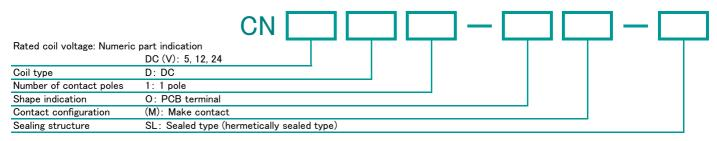


CN series

■ Features

- O General purpose miniature power relay boasting high reliability and achievement.
- $\ensuremath{\mathsf{O}}$ PCB type, compact size, easy to use 1 pole type relay.

■ Model numbering system



■ Safety standards

	Contact rating			
UL (C-UL)	5A 250V AC			
TUV	5A 250V AC			
CQC	3A 250V AC			
Electrical Appliances and	Conformable			

Materials Safety Act

■ Coil ratings

Item AC/DC Voltage		Rated current (mA)	Coil resistance (Ω)	Operate voltage (V)	Release voltage (V)	Maximum voltage (V)	Power consumption (W)	
		(IIIA)	(36)		Ratio to rated voltage		(**/	
DC	5	40	125	75% max.				
	12	16.7	720		75% max.	max. 5% min.	110%	0.2
	24	8.3	2880					

Notes:

- 1. Rated current and coil resistance are values at coil temperature of 20°C, tolerance is $\pm 10\%$.
- 2. Operate voltage and release voltage are values at coil temperature of 20°C.
- 3. Maximum voltage is the maximum value of the allowable voltage fluctuation range of the relay coil operating power supply with the ambient temperature at 20°C.

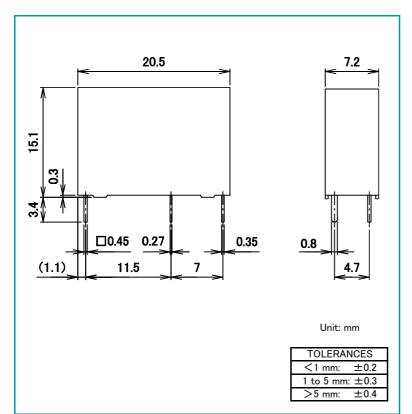
CN series

■ Ratings • Performance

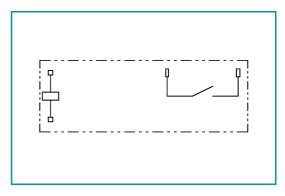
Specifications	Item		Performance		
Contact	Contact configuration		1a		
specification	Contact resistance		100m Ω max. (at DC6V 1A)		
specification	Contact material		Ag alloy		
Ratings	Rated load (resistive load)		AC125V 3A		
	Max. switching capacity (resistive load)		375VA		
	Max. switching voltage		AC250V		
	Max. switching current		3A		
	Insulation resistance		100MΩ min. (at DC500V)		
Electrical	Dielectric Bet	ween coil and contact	AC4000V 1 min		
capability	strength Bet	ween open contact	AC750V 1 min		
Саравінсу	Operate time (at rated voltage on, at 20°C)		10ms max. (excluding contact bounce time)		
	Release time (at rated voltage off, at 20°C)		10ms max. (excluding contact bounce time)		
	Vibration Malf	function	10 to 55 to 10Hz (double amplitude 1.5mm)		
Mechanical	resistance Des	truction	10 to 55 to 10Hz (double amplitude 1.5mm)		
capability	Shock Malt	function	100m/s ²		
	resistance Des	truction	1000m/s ²		
Life	Mechanical endurance (at 180 times/min)		1 000 000 times min.		
	Electrical endurance (resistive load) (at 12 times/min)		100 000 times min. (at rated load)		
Conditions for			-40°C to +70°C (no freezing and condensing at low temperature)		
operation	Ambient humidity		5% to 85%RH		
Mass			approx. 4g		

Notes: The above is the initial value.

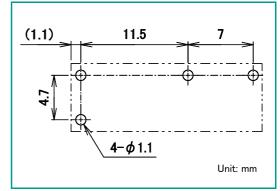
Dimensions



Schematics



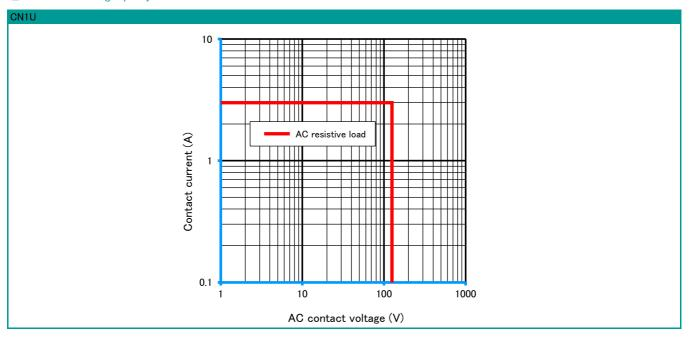
■ PCB mounting holes (tolerances±0.1)



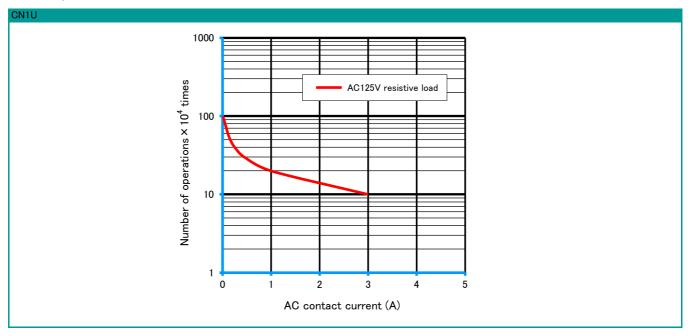
CN series

Reference data

■ Maximum switching capacity



■ Durability curve



Please understand that specifications may be changed without notice due to product improvement etc. Dimensions and specifications indicate only major points. Please contact our sales representatives for details.

DEC is a professional manufacturer of relays

Dimensions and specifications indicate only major points. Please contact our sales representatives for details.

Agency

Head office 2-2, Noge 3-chome, Setagaya-ku, Tokyo 158-0092, Japan Phone +81-3-3703-5421

Facsimile +81-3-3703-5426